



ECLIPSE T0100

(ECLIPSE M-01 PB1 -EXT)

DISTRIBUTION

RETAIL X'clusive collection

DESIGN

Vincent Dejonghe

LABEL

MOBITEC labelled product

TYPE

dining room table, total height 76cm

TABLETOP

24mm solid wood, with beveled edge.

Available in our standard woods and stains: beech (P/M), oak (E), rustical oak (W) and walnut (N).

EXTENSION(S)

This version is always without extension

FEET

Solid wood feet, you need to choose the colour of the metal part of the foot

SPECIAL FEATURES

For technical reasons, the tabletop Ø160cm consists of 3 pieces and is only available in solid wood

SECURITY

Our tables are heavy and require two people to assemble or move them.

DIMENSIONS (CM)

Ø110cm - Ø135cm

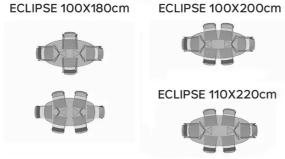
100x180cm - 100x200cm - 110x220cm - 110x240cm - 120x260cm

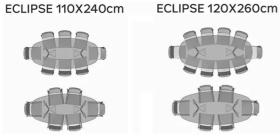


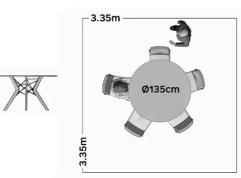
ECLIPSE T0100

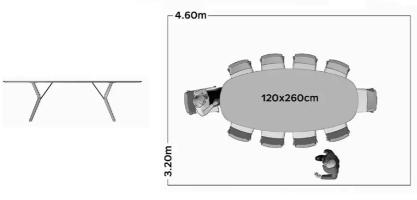
WHICH SIZE?

ECLIPSE Ø110cm ECLIPSE Ø135cm 56CM 50CM ECLIPSE 100X180cm ECLIPSE 10









WEIGHT & PACKAGING

Dimensions: RD 135 cm
Number of boxes: 2
Grossweight: 63 kg
Packing volume: 0,58 m³
Dimensions: RD 110 cm
Number of boxes: 2
Grossweight: 44 kg
Packing volume: 0,42 m³
Dimensions: OV 120X260 cm

Number of boxes: 2 Grossweight: 66 kg Packing volume: 0,30 m³ *Dimensions: OV 110X240 cm*

Number of boxes: 2 Grossweight: 58 kg Packing volume: 0,26 m³ *Dimensions: OV 110X220 cm*

Number of boxes: 2 Grossweight: 55 kg Packing volume: 0,24 m³ *Dimensions: OV 100X200 cm*

Number of boxes: 2 Grossweight: 48 kg Packing volume: 0,21 m³ *Dimensions: OV 100X180 cm*

Number of boxes: 2 Grossweight: 44 kg Packing volume: 0,19 m³

